## TIER **Air**

# 1200 Series 1206E-E70TTA Industrial Engine

EU Stage IIIB, EPA Tier 4 Interim and MLIT Step 4 140-225 kW / 187.7-301.8 hp

The new, innovative Perkins 1200 Series engines are designed to meet EU Stage IIIB and EPA Tier 4 emissions legislation. They offer not only specific power outputs but also a choice of engine configurations and options. Their robust technology allows our OEMs the ability to integrate these engines into their equipment with the minimum of re-engineering.

At the top of the range is the 1206E-E70TTA, a series turbocharged, air-to-air charge cooled, 7 litre, 6 cylinder unit capable of producing 225 kW (301.8 hp). Its high power density, combined with excellent torque, enables the machine manufacturers to select this engine where previously they may have used an engine of a higher cubic capacity. This downsizing represents a cost saving and creates more space to package the new aftertreatment units.

The Perkins 1200 Series engines have the innovative design to meet the latest, stringent emissions legislation; the flexibility to integrate into more than 800 different types of equipment.

Perkins have developed a reputation for designing and building reliable and durable engines suitable for the most demanding applications.

### Engine data

Number of cylinders	6 vertical in-line
Bore and stroke	.105 mm x 135 mm (4.13 in x 5.3 in)
Displacement	
Aspiration	Series turbocharged aftercooled
Cycle	
Combustion system	Direct injection
Compression ratio	
Rotation	Anti-clockwise, viewed on flywheel
Total lubricating capacity	
Cooling system	Liquid
Total coolant capacity	
Dimensions	
Length	1063.7 mm (41.9 in)
Width	
Height	907 mm (35.7 in)
Dry weight	715 kg (1576 lbs)
(includes electrics and backend)	

Final weight and dimensions will depend on completed specification

#### Emissions

Designed to meet 2011 EU Stage IIIB (Europe), EPA Tier 4 Interim (US) and MLIT Step 4 (Japan).

#### Dependable power

World-class manufacturing capability and processes coupled with proven core engine designs assure reliability, quiet operation, and many hours of productive life.



## Designed to be productive

Turbocharging with smart wastegate available on all ratings for fast response, high power, and increased torque.

### Lifetime of low cost

Fuel consumption optimised to match operating cycles of a wide range of equipment and applications. No additional fluids or additives are required which lowers operating costs.

Hydraulic tappets, multi-vee belts, minimum 5000 hour diesel particulate filter ash service interval and 500 hour oil change intervals enable low-cost maintenance. Many service items have a choice of location on either side of the engine to enable choice of service access.

### Industry leading flexibility

Exceptional power density enables standardisation across numerous applications. Multiple installation options minimise total package size. Ideal for equipment with narrow engine compartments.

#### Local support, global coverage

- Perkins recognise that the customer relationship is important to machine manufacturers and we can offer a range of flexible solutions to help provide appropriate support, either to the OEM's network or directly to the machine customer.
- Perkins information systems enable our distributors to quickly diagnose engine faults and identify the right parts. The Perkins logistics operation is able to dispatch more than 45,000 different parts from stock, reaching the customer within 24 hours.
- Extended Service Contracts protect and plan the cost of ownership.



Photographs are for illustrative purposes only and may not reflect final specification. All information in this document is substantially correct at time of printing and may be altered subsequently Publication No. PN1937/09/12 Produced in England ©2012 Perkins Engines Company Limited

## TIER **Air**

## 1200 Series 1206E-E70TTA Industrial Engine

EU Stage IIIB, EPA Tier 4 Interim and MLIT Step 4 140-225 kW / 187.7-301.8 hp

### Engine specification

#### Air inlet

• Standard air cleaners

### Control system

- Full electronic control system
- All connectors and wiring looms waterproof and designed to withstand harsh off-highway environments
- Flexible and configurable software features and well supported SAE J1939 CAN bus enables highly integrated machines

#### Cooling system

- Top tank temperature 108°C as standard to minimise cooling pack size
- 50:50 water glycol mix
- Detailed guidance on cooling system design and validation available to ensure machine reliability

#### Standard emissions control equipment

• NRS – NOx Reduction System

#### Flywheels and flywheel housing

• Wide choice of drivetrain interfaces, SAE1, SAE2 and SAE3 configurations

#### Fuel and fuel system


- Industrial technology requires Ultra Low Sulphur Diesel Fuel (ULSD, 15 ppm sulphur), in addition to ultra low sulphur diesel oils, for use In Tier 4 Interim/Stage IIIB engines. These cleaner fuels and oils will help reduce ash and maintain service intervals. In addition, B20 biodiesel capability adds even greater sustainability where desired or required.
- Electronic high pressure common rail
- Innovative filter design ensures maximum protection of the engine


#### Oil system

• Choice of sumps for different applications

#### Power take-off

- SAE A or SAE B flanges on left-hand side. Right hand side twin PTO also available. Engine power can also be taken from the front of the engine on some applications
- Factory fitted compressors are also available





Final weight and dimensions will depend on completed specification



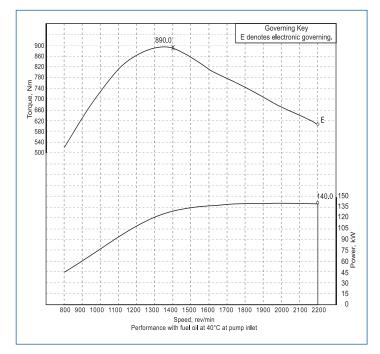
Photographs are for illustrative purposes only and may not reflect final specification. All information in this document is substantially correct at time of printing and may be altered subsequently. Publication No. PN1937/09/12 Produced in England ©2012 Perkins Engines Company Limited



## 1200 Series 1206E-E70TTA Industrial Engine

EU Stage IIIB, EPA Tier 4 Interim and MLIT Step 4 140-225 kW / 187.7-301.8 hp

### Performance data



Po kW	wer (bhp)	Speed (rev/min)	Torque (Nm)	Speed (rev/min)	Rating Type
*140.0	(187.7)	2200	890	1400	В
151.0	(202.5)	2200	922	1400	В
158.5	(212.5)	2200	973	1400	В
*168.0	(225.3)	2200	1028	1400	В
176.5	(236.7)	2200	1086	1400	В
186.5	(250.1)	2200	1142	1400	С
*205.0	(274.9)	2200	1257	1400	С

\*Curve shown

Rating Standard ISO 14396:2002 Unless otherwise specified, all stated data is for maximum rated speed and 100% load.

#### Rating definitions and conditions

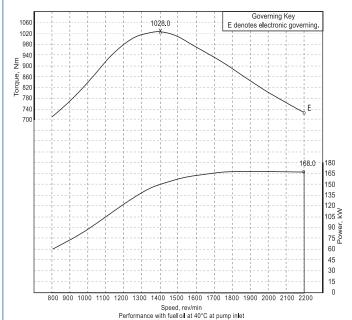
**IND-B** for service where power and/or speed are cyclic (time at full load not to exceed 80%).

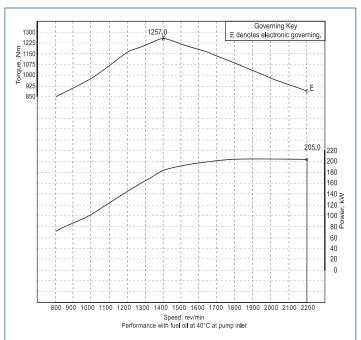
**IND-C (Intermittent)** is the horsepower and speed capability of the engine where maximum power and/or speed are cyclic (time at full load not to exceed 50%).

**IND-D** for service where maximum power is required for periodic overloads (time at full load not to exceed 10% of the duty cycle).

Additional ratings are available for specific customer requirements. Consult your Perkins distributor.

Rating Conditions for Diesel Engines – up to 7.1 litres are based on ISO/TR14396, inlet air standard conditions with a total barometric pressure of 100 kPa (29.5 in. Hg), with a vapour pressure of 1 kPa (0.295 in Hg) and 25°C (77°F). Performance is measured using fuel to specification EPA 2D 89.330-96 with a density of 0.845-0.850 kg/L @ 15°C (59°F) and fuel inlet temperature 40°C (104°F).







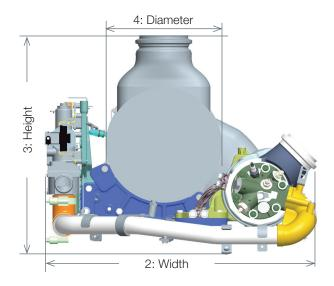
Photographs are for illustrative purposes only and may not reflect final specification. All information in this document is substantially correct at time of printing and may be altered subsequently Publication No. PN1937/09/12 Produced in England ©2012 Perkins Engines Company Limited

## TIER **Air**

## 1200 Series 1206E-E70TTA Industrial Engine

EU Stage IIIB, EPA Tier 4 Interim and MLIT Step 4 140-225 kW / 187.7-301.8 hp

### Aftertreatment configuration



#### Technology

The DPF technology chosen is a wall flow filter configuration that performs through the whole work cycle of the engine thus allowing it to work efficiently.

#### Power

Using our advanced research and development techniques, we have perfectly matched the aftertreatment to the engine. The engine performance has then been optimised to give the maximum power and in normal operation, the regeneration is invisible to the operator.

#### Flexibility

Flexible regeneration options maximise uptime.

#### Regeneration

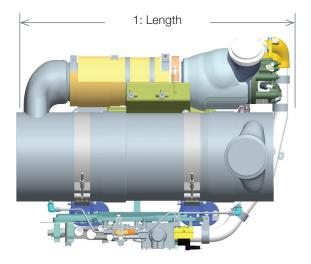
High Temperature Regenerations System maximises fuel efficiency during regeneration.

#### Mounting

Remote installation options provide OEM flexibility for many applications.

#### Service

5,000 hour DPF ash service interval. Available in 12 or 24 volt systems.



		≤172 kW	≥172 kW
1	Length	918.7 mm (36.2 in)	918.7 mm (36.2 in)
2	Width	714.4 mm (28.1 in)	714.4 mm (28.1 in)
3	Height	618.5 mm (24.3 in)	643.9 mm (25.3 in)
4	Diameter	287 mm (11.3 in)	337.8 mm (13.3 in)
	Weight	124 kg (273.4 lbs)	134 kg (295.4 lbs)

Final weight and dimensions will depend on completed specification

Aftertreatment module shipped as separate part to be assembled by customer.

#### Aftertreatment

- CEM Clean Emissions Module
- High Temperature Regeneration System
- DOC Diesel Oxidation Catalyst
- DPF Diesel Particulate Filter and regeneration system supplied, with a range of inlet and outlet options
- 3" flex pipe connection kit with rotatable elbow for 60° and 90° RS inlet flexibility

## Photographs are for illustrative purposes only and may not reflect final specification.

All information in this document is substantially correct at time of printing and may be altered subsequently. Publication No. PN1937/09/12 Produced in England ©2012 Perkins Engines Company Limited

### Perkins Engines Company Limited

Peterborough PE1 5FQ United Kingdom Telephone +44 (0)1733 583000 Fax +44 (0)1733 582240 www.perkins.com



THE HEART OF EVERY GREAT MACHINE